


450kW





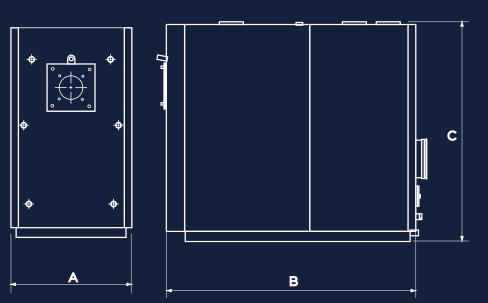




# Features & specification

The Evojet condensing range of pressure jet boilers are available in 10 models with outputs from 150-1450kW. Floor standing boilers for applications in either single or multiple configurations.

- Up to 109.3% part load efficiency
- · Dedicated low temp return
- · Stainless steel heat exchanger
- Triple flue pass for high operating efficiencies
- Multiple burner options available (see page 3 for details)
- Modulation via 0-10 volt BMS, or RWF controller



### **DIMENSIONS & CLEARANCES**

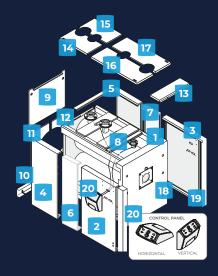
BOILER	DIM A	DIM B	DIM C
450	900	2035	1630

The following minimum clearances must be maintained for operation and servicing:









### **BOILER ASSEMBLY**

## **EXPLODED VIEW**

### **KEY**

- 1. Boiler frame
- 2. Side Panel
- 3. Side Panel
- **4**. Rear Panel
- 5. Rear Panel
- 6. Central side panel
- 7. Central side panel
- **8**. Top cross beams
- 9. Top rear panel
- **10**. Bottom rear bracket
- 11. Bottom rear panel
- 12. Bottom rear panel
- 13. Front top panel
- 14. Top panel
- 15. Top panel
- 16. Top panel
- 17. Top panel
- 18. Front trim panel
- 19. Front trim panel
- 20. Control panel

# **EVOJET 450kW**

# **TECHNICAL SPECIFICATIONS**

#### GENERAL

Dry Weight	KG	1095
Boiler Dimensions	mm	1630 (H) × 900 (W) × 2035 (D)
Boiler Clearances	mm	Front: 1930 Left Side: 300 Right Side: 300 Rear: 1000
Seasonal Efficiency	%	95.7
Min Gas pressure (Nat Gas)	mbar	20

Burner & Gas Train selections for Natural Gas applications are based on standard design requirements (as stated in IGE/UP/2) of 20mbar gas pressure available at the appliance under max flow conditions. If this pressure is not available, or the available gas pressure is higher, or for alternative fuel types - please consult your sales contact for alternative matching.

#### **HYDRAULICS**

Pressure drop ΔT 10°C	mbar	33.8
Pressure drop ΔT 20°C	mbar	9.0
Nominal Flow Rate ΔT 10°C	I/m	643.8
Nominal Flow Rate ΔT 20°C	I/m	321.1
Min Flow Rate	I/s	1.41
Min Working Temperature	°C	30
Max Working Temperature	°C	95
Min Working Pressure	bar	1
Max Working Pressure	bar	6
Max Static Head Of Water	metres	60
Condensate Connection	inches	1.25
High Limit Set Point	°C	110
Flow Size		G2"
Water Content	litres	743
Return High Temperature	DN	80
Return Low Temperature	DN	100

#### BURNER

Fuel		Natural Gas
Furnace Pressure	mbar	5.0
Furnace Volume	dm³	442
Min Burner Length	mm	216
Burner Diameter	mm	152
Boiler Output (80/60)	kW	441.9
Boiler Output (50/30)	kW	481.5
Boiler Input	kW	450

#### FLUE/AIR INLET

Flue Size	mm	300
Flue Gas Mass Flow Rate	kg/sec	0.20
Min-Max Flue Gas Temperature	°C	<45÷75**

<sup>\*\*</sup> Dependent on return temperature.

#### **ELECTRICAL**

Electrical Supply		230 ± 10% 50Hz 1 Ph
Current (Max No Pump)	amp	6.3
Power Consumption	watt	250
Fuse Rating	amp	6.3T
Insulation Class IP		X4D

#### CONTROL/BOILER/BURNER OPERATION

0-10V DC BMS or Siemens RWF	Optional
High Limit Protection	Standard
Boiler Temperature Gauge	Standard
Control Thermostat Sensor	Standard
Safety Thermostat Sensor	Standard
Two Stage Thermostat	Standard

#### **BURNER MATCHING OPTIONS**

NG	Yes
LPG	Yes
Pre-mix	Yes
Oil	Yes
Dual Fuel	Yes

<sup>2</sup> Stage, Modulating, Standard and Low NOx options available; please contact us for full details.

# **EVOJET 450kW**

# SUGGESTED ENGINEERING SPECIFICATION

The Suggested Engineering Specification is wording designed for specifiers to copy and paste into their specifications to ensure inclusion of Ideal Heating commercial boilers.

#### **OVERVIEW**

The boiler must fully automatically controlled, floor standing condensing boiler with a triple flue pass stainless steel heat exchanger. While they are designed primarily for central heating purposes, in conjunction with a suitable storage cylinder they can also be used to produce domestic hot water on an indirect fully pumped sealed water system.

All parts that come into contact with the combustion gases are made from titanium stabilised stainless steel to ensure maximum resistance to the corrosive action of acid condensation.

The boiler must incorporate two return water connections to facilitate multiple applications e.g. CH & DHW and enables the optimum operating efficiency to be achieved.

The boilers must be designed to operate with **Natural Gas, LPG** or **Oil** (delete as required) using pressure-jet or premixed burners. The burner specification will enable the choice of Two Stage / Fully Modulating & Low NOx operation.

#### **CONTROLS**

The boiler control options must be selected at the time of purchase:

- · Two Stage Burner
- · Modulating Burner
- · BMS (Boiler Management System) 0-10V
- · Oil & Dual Fuel

The boiler must include control features enabling set point adjustment, heating circuit control of one constant temperature, one variable temperature and one DHW circuit and safety lock out parameters including fault diagnosis for both boiler and external components such as sensors or pumps.

Boiler capabilities must include, with the use of external components, frost protection, weather or room compensation and system pump control.

#### FLUE

The condensing boilers must be suitable for use with an open flued application in B23 configuration. The B23P configuration can only be used with a premix gas burner.

Please note that the above information is correct at time of publication. Ideal Heating pursues a policy of continuous improvement in design and performance of its products and reserves the right to vary specification without notice.

#### **HYDRAULIC**

The condensing boiler must be suitable for connection to an indirect fully pumped sealed water system. All hydraulic connections including flow return and condensate drain must be located on the bottom or rear of the boiler. The boiler must have a maximum operating pressure of 6 bar and be suitable for heating and indirect hot water systems.

#### **DIMENSIONS**

The condensing boiler must fit within maximum permitted floor space of 0.97m² (150 and 210kW models)/1.23m² (270 and 350kW models)/1.47m² (450 and 900kW models)/2.03m² (800 and 1000kW models)/2.40m² (1250kW model)/2.67m² (1450kW model) (delete as appropriate).

#### MOUNTING / POSITIONING

The condensing boilers will be floor standing.

#### **EFFICIENCY**

The condensing boilers are capable of high seasonal efficiencies with a minimum requirement of 95.9% and low NOx emissions no greater than 39.7mg/kWH.

#### **APPROVALS**

The manufacturer must be ISO 9001 accredited.

#### **SPECIFICATION**

The boiler must be capable of the below flow rates:

BOILER MODEL	MIN FLOW (L/H)
150	1,700
210	2,400
270	3,100
350	4,000
450	5,100
600	6,800
800	9,100
1000	11,400
1250	14,200
1450	16,500

#### WARRANTY

The boiler must be available with a 2 year warranty.